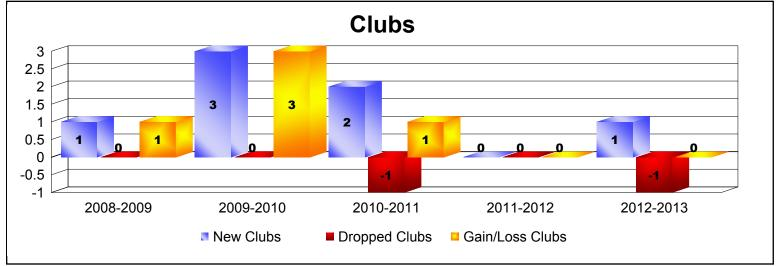
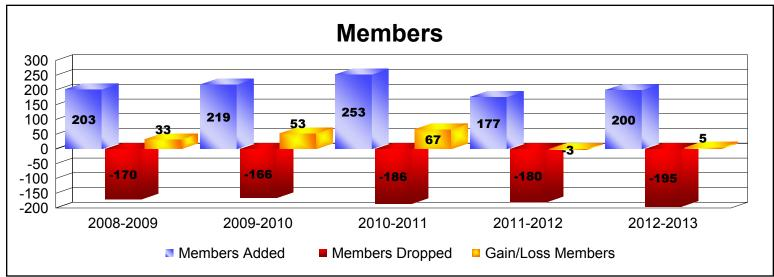
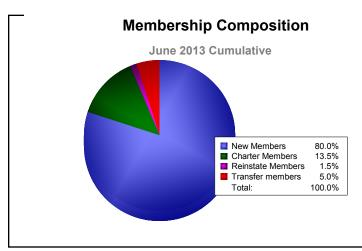
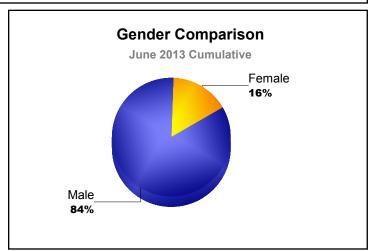
District 111MN As of June 2013 Cumulative

Year	New Clubs	Dropped Clubs	Gain/ Loss Clubs	New Members	Charter Members	Reinstate Members	Transfer Members	Total Member Added	Total Members Dropped	Gain/ Loss Members
2008-2009	1	0	1	165	22	6	10	203	-170	33
2009-2010	3	0	3	136	67	2	14	219	-166	53
2010-2011	2	-1	1	179	52	3	19	253	-186	67
2011-2012	0	0	0	162	0	2	13	177	-180	-3
2012-2013	1	-1	0	160	27	3	10	200	-195	5
Average	1	0	1	160	34	3	13	210	-179	31









MBR0065 Page 1 of 1 9/12/2013 11:17:20AM